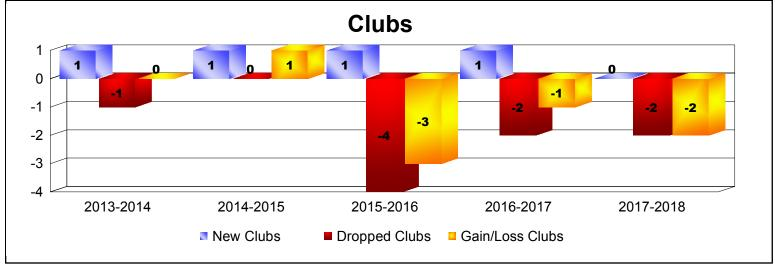
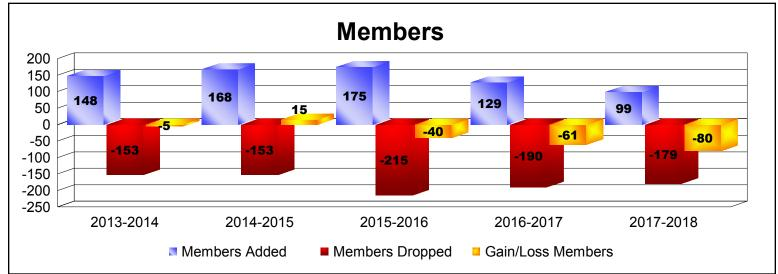
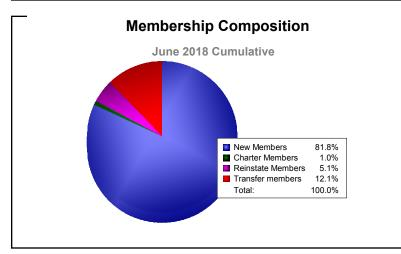
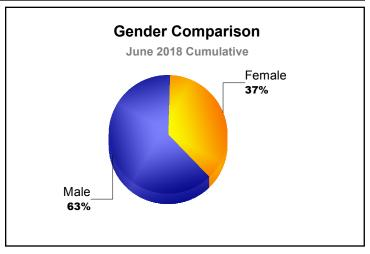
District 202 M As of June 2018 Cumulative

Year	New Clubs	Dropped Clubs	Gain/ Loss Clubs	New Members	Charter Members	Reinstate Members	Transfer Members	Total Member Added	Total Members Dropped	Gain/ Loss Members
2013-2014	1	-1	0	89	39	3	17	148	-153	-5
2014-2015	1	0	1	126	29	6	7	168	-153	15
2015-2016	1	-4	-3	122	24	3	26	175	-215	-40
2016-2017	1	-2	-1	85	25	2	17	129	-190	-61
2017-2018	0	-2	-2	81	1	5	12	99	-179	-80
Average	1	-2	-1	101	24	4	16	144	-178	-34









MBR0065 Page 1 of 1 8/27/2018 9:24:24AM